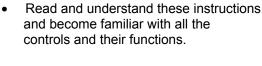
6800/348 Premium Seat

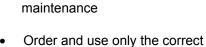


Operator's Instructions

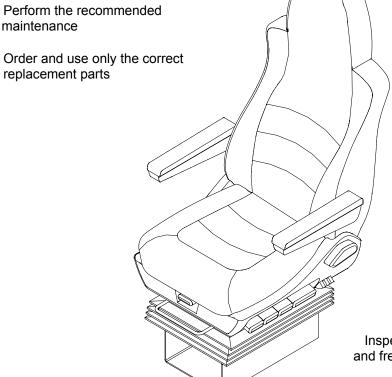
The Premium Seat is an adjustable air suspension seat, designed to provide a high level of comfort during its many hours of service.

To enjoy the greatest degree of comfort and safety





replacement parts



Operator Inspection and **Preventative Maintenence**

Daily

Inspect seat belts; they must be in place and work properly. Replace worn or faulty seat belts.

Inspect all controls; they must be in place and function properly.

Inspect moving components; they must move freely. However, excessive free play indicates worn components. Repair or replace components as needed.

Weekly

Inspect all fasteners; they must be in place and tight. Be sure all mounting fasteners are torqued properly.

Inspect upholstery for cracks, cuts, tears, or breaks; replace if needed. Clean upholstery when needed.

Inspect suspension boot; it must be in place and free from cuts and cracks.

If a change in suspension performance is noticed replacing the shock absorber may be required.



WARNING

Failure to follow these procedures could cause serious or fatal injury to yourself and others:

- Read and understand operator's instructions before using seat.
- Do not use damaged or faulty seat.
- Do not adjust seat while driving.
- Always use seat belts.
- With seat properly adjusted and at maximum suspension height, you must have at least 50.8 mm (2.00 in.) of head room.

ISRINGHAUSEN

6800/348 Premium Seat

Operator's Instructions

Controls

